APPENDIX 3

SUSTAINABLE DESIGN AND CONSTRUCTION SUPPLEMENTARY PLANNING DOCUMENT

Table of Contents

- 1.0 INTRODUCTION Background Reading Borough Council's Sustainability Aims Aim of this SPD Context within Reading Borough Weight of this SPD
- 2.0 POLICY BACKGROUND National Planning Policy Framework and recent changes to national policy Planning Practice Guidance Reading Climate Change Strategy Reading Borough Local Plan
- 3.0 SUBMISSION REQUIREMENTS Non-residential Development Residential Development Explanation of Detail Required at Each Stage of the Application Process
- 4.0 ENERGY EFFICIENCY
- 5.0 CLIMATE CHANGE ADAPTATION Contributions of Trees and Landscaping
- 6.0 WATER MANAGEMENT Reducing Consumption Sustainable Drainage Systems (SuDS) Permeable Surfaces
- 7.0 WASTE REDUCTION Waste Hierarchy Site Waste Management Plan Measures that Applicants Should Consider
- 8.0 DECENTRALISED ENERGY AND DISTRICT HEATING Local Plan Requirements Town Centre District Heating

APPENDICES

- Appendix 1 SUSTAINABLE DESIGN AND CONSTRUCTION CHECKLISTS Residential Development - Sustainable Design Checklist Non-Residential Development - Sustainable Design Checklist
- Appendix 2 ENERGY EFFICIENCY AND RENEWABLE AND LOW CARBON ENERGY SOURCES
- Appendix 3 LOCAL PLAN SUSTAINABILITY POLICIES

Appendix 4 GLOSSARY

Appendix 5 RESOURCES FOR APPLICANTS

1 INTRODUCTION

Background

- 1.1 As a result of increasing atmospheric concentrations of carbon dioxide and other greenhouse gases from the burning of fossil fuels and land use changes, the Earth's climate is changing and is expected to continue to change over this century and beyond.
- 1.2 The Earth's cities are becoming the dominant population centres. The Reading urban area hosts approximately 4% of the UK population. The design and construction of the built environment is highly significant in the determining impact that the residents of Reading will have on the local and global environment.
- 1.3 Reading Borough Council has declared a Climate Emergency, and set out its commitment to working to achieve a carbon neutral Reading by 2030. We also need to consider carefully how Reading adapts to a changing climate, the impact that its built space has on its own natural resources and habitats as well as pollution of its ground, water and air.
- 1.4 The National Planning Policy Framework (NPPF, February 2019) states in Paragraph 148:

"The planning system should support the transition to a low carbon future in a changing climate, taking full account of flood risk and coastal change. It should help to: shape places in ways that contribute to radical reductions in greenhouse gas emissions, minimise vulnerability and improve resilience; encourage the reuse of existing resources, including the conversion of existing buildings; and support renewable and low carbon energy and associated infrastructure".¹

- 1.5 The Reading Borough Local Plan was adopted in November 2019, and this responds to the Climate Emergency by setting out ambitious but achievable standards for sustainable design and construction. It is vital that residential and non-residential schemes are built in a way that minimises their use of energy and harmful emissions, reducing and mitigating other environment impacts.
- 1.6 Everyone has a role to play in achieving the objectives of minimising pollution. This includes reducing carbon dioxide emissions, other greenhouse gases and ensuring our lifestyles are as sustainable as possible. The design of the built environment has a significant role to play in the impact that individuals have.
- 1.7 There is a clear role, and indeed expectation, within national and local planning policy for planning to contribute towards achieving environmental objectives.
- 1.8 This Supplementary Planning Document (SPD) therefore explains planning requirements with regard to energy, climate change, water management and waste reduction. It is intended to supplement the policies of the Local Plan, particularly:

¹ National Planning Policy Framework, Ministry of Housing, Communities and Local Government (February 2019).

https://assets.publishing.service.gov.uk/government/uploads/system/uploads/attachment_data/file/810197/ NPPF_Feb_2019_revised.pdf

- CC2: Sustainable Design and Construction
- CC3: Adaptation to Climate Change
- CC4: Decentralised Energy
- CC5: Waste Minimisation and Storage
- EN18: Flooding and Drainage
- H5: Housing Standards

Reading Borough Council's Sustainability Aims

- 1.9 Reading Borough Council is committed to working with the local community and businesses to respond to the challenges of climate change by reducing greenhouse gas emissions and preparing for the changes that climate change will bring.
- 1.10 Reading's existing Climate Change Strategy, entitled 'Reading Means Business on Climate Change - Reading's Climate Change Strategy 2013 - 2020' set a target of reducing the Borough's carbon footprint in 2020 by 34% compared with 2005 levels. This aim has been achieved, with CO2 emissions in the Borough falling by 41% since 2005, within the top 5% of authorities in Great Britain. Reading is also a signatory to UK100 'aiming to have 100% clean energy by 2050'.
- 1.11 However, it is recognised that much more needs to be done at all levels, and in February 2019 the Council declared a Climate Emergency. As part of this, the Council committed to playing a full role in the aim of achieving a carbon neutral Reading by 2030. However, it recognises that this aim can only be fully achieved with policy changes from local government.
- 1.12 In response to the Climate Emergency, a new Climate Change Strategy is in preparation through partnership working across the Borough, to set out the local actions to help achieve a carbon neutral Reading. These local actions will include implementing the measures in the Local Plan to significantly improve the environmental performance of new development. However, this is only part of the picture, and there will need to be actions cutting across all aspects of the work of the Council and its partners.

Aim of this SPD

- 1.13 This SPD is intended to guide developers and decision-makers on the implementation of key sustainability policies set out in the Reading Local Plan, namely CC2-CC5, EN18 and H5. It will be a material consideration in the determination of planning applications.
- 1.14 This document also brings together relevant national guidance. It provides practical advice on forms of sustainable design and construction, as well as waste minimisation that will meet these policy requirements. It also details how policies will be applied. This should assist applicants in ensuring that the relevant information is submitted at the appropriate stage of the application and development process.

Context within Reading Borough

1.15 Reading's vision is to be a dynamic and inclusive community of the 21st Century and an internationally recognised economic centre. The town as a whole will be clean and healthy, with a strongly sustainable approach to development including innovative approaches to energy provision.

1.16 Reading is an area of high growth and high demand for development. The Reading Local Plan proposes a significant amount of new development but on the basis that it is sustainable and that it mitigates any impacts, including additional CO₂ emissions arising from such development. Achieving high standards of sustainable design and construction is therefore an essential component of new development in the Borough.

Weight of this SPD

1.17 This SPD was adopted on 16th December 2019. It followed a period of public consultation between July and September 2019, the responses to which were taken into account in preparing this final version. As an adopted SPD which supplements policies in the Local Plan, this document is a material consideration in the determination of planning applications. This guidance replaces the previous Sustainable Design and Construction Supplementary Planning Document adopted on 11th July 2011.

2 POLICY BACKGROUND

National Planning Policy Framework and recent changes to national policy

- 2.1 National planning policy has changed significantly since the previous version of the Council's Sustainable Design and Construction SPD. The Secretary of State for Communities and Local Government used a Ministerial Statement in March 2015 that changed and rationalised the way planning policies should seek specific standards in new housing. It removed the Code for Sustainable Homes and introduced new additional optional Building Regulations on water and access, and a new national space standard.
- 2.2 A revised National Planning Policy Framework (NPPF)², incorporating the content of the Ministerial Statement, was published in July 2018 along with an accompanying Government response³ to consultation on the draft version. The revised NPPF continues a commitment that Local Plans will support the transition to a low carbon future by planning for new development which reduces greenhouse gases.
- 2.3 The Government's Response to the Draft Revised NPPF consultation states⁴:

"To clarify, the Framework does not prevent local authorities from using their existing powers under the Planning and Energy Act 2008 or other legislation where applicable to set higher ambition. In particular, local authorities are not restricted in their ability to require energy efficiency standards above Building Regulations. The Government remains committed to delivering the clean growth mission to halve the energy usage of new buildings by 2030." (pp 48)

- 2.4 The most recent version of the NPPF was produced in February 2019. It gives increasing emphasis and weight to addressing sustainability, carbon reduction, climate change and waste reduction. The NPPF⁵ states that the planning system plays an important environmental role by helping to use natural resources prudently, minimising waste and pollution and mitigating and adapting to climate change, including through moving to a low carbon economy.
- 2.5 Paragraphs 148 to 165 detail measures that local planning authorities should take to support a move to a low carbon future. These include planning for new development in locations and ways which reduce greenhouse gas emissions and actively supporting energy use reduction and energy efficiency improvements to existing buildings. In determining planning applications, local planning authorities should expect new development to:
 - comply with adopted Local Plan policies on local requirements for decentralised energy supply unless it can be demonstrated by the applicant,

²<u>https://assets.publishing.service.gov.uk/government/uploads/system/uploads/attachment_data/file/740441/</u> National Planning Policy Framework web_accessible_version.pdf

³<u>https://assets.publishing.service.gov.uk/government/uploads/system/uploads/attachment_data/file/728498/</u> 180724_NPPF_Gov_response.pdf

⁴<u>https://assets.publishing.service.gov.uk/government/uploads/system/uploads/attachment_data/file/728498/</u> 180724_NPPF_Gov_response.pdf

⁵National Planning Policy Framework, Ministry of Housing, Communities and Local Government (February 2019).

https://assets.publishing.service.gov.uk/government/uploads/system/uploads/attachment_data/file/810197/ NPPF_Feb_2019_revised.pdf

having regard to the type of development involved and its design, that this is not feasible or viable; and

- take account of landform, layout, building orientation, massing and landscaping to minimise energy consumption.
- 2.6 To help increase the use and supply of renewable and low carbon energy, local planning authorities should have a positive strategy to promote energy from renewable and low carbon sources. Policies should be designed to maximise renewable and low carbon energy development, while ensuring that adverse impacts (including visual impacts) are addressed satisfactorily.
- 2.7 When determining planning applications, local planning authorities should not require applicants for energy development to demonstrate the overall need for renewable or low carbon energy. Local planning authorities should approve applications where impacts are or can be made acceptable.
- 2.8 National planning policy reflects the Climate Change Act 2008⁶ which sets legally binding reduction targets for greenhouse gas emissions (at least 34% by 2020 and at least 80% by 2050). The Climate Change Act 2008 (2050 Target Amendment) Order 2019 subsequently committed the UK to a reduction of 100% by 2050.

Planning Practice Guidance

- 2.9 The Government's planning guidance on renewable and low carbon energy⁷ identifies specific planning considerations:
 - Local planning authorities are responsible for renewable or low carbon energy development of 50 megawatts or less installed capacity.
 - Microgeneration is often permitted development and therefore may not require planning permission.
 - Although the NPPF explains that communities must increase the use and supply of low carbon energy, this does not mean that the need for this development overrides environmental protections and the planning concerns of local residents.
 - Local planning authorities should consider
 - A range of technologies and the policies needed to encourage their development in the right places;
 - The falling costs of these technologies, increasing their attractiveness;
 - The impacts of different technologies on the places in which they would be located; and
 - There is no specific quota of renewable and low carbon energy that must be delivered by the Local Plan.
 - Local planning authorities may wish to establish policies which give positive weight to those projects led by the local community.
 - Particular renewable energy technologies have different site considerations. For example:
 - For biomass, appropriate transport links;
 - For hydro-electric power, sources of water;
 - \circ $\;$ For wind turbines, predicted wind resource.
 - Cumulative impacts of development require particular attention, for example that of wind turbines or solar farms on landscape and local

⁶ https://www.legislation.gov.uk/ukpga/2008/27/contents

⁷ https://www.gov.uk/guidance/renewable-and-low-carbon-energy

amenity. Protecting local amenity should be given proper weight in planning decisions.

2.10 The suitability of particular sites should be considered in terms of their ability to provide local clean energy. This should consider national grid constraints, transmission losses and other environmental and technical constraints. Local energy is always preferred over remotely generated energy.

Reading Climate Change Strategy

- 2.11 Reading's existing Climate Change Strategy 2013 2020, "Reading Means Business on Climate Change"⁸ set a target of reducing the carbon footprint of the Borough by 34% in 2020 compared with levels in 2005. This required a reduction of around 7% annually. Of the strategic priorities identified, the following are relevant to planning policy:
 - Energy supply reduce electricity consumption, develop heat supply networks to deliver low carbon heat in Reading and increase the amount of energy generated locally using renewable technologies;
 - Low carbon development buildings in Reading to be built to high standards of energy efficiency incorporating on-site renewable energy where possible, retrofit energy efficiency measures into Reading's buildings, minimise the 'embodied carbon' incorporated in construction projects and continue to develop planning policies that support the reduction of greenhouse gas emissions directly and indirectly from the Borough and reduce the risks of climate change to the communities of Reading;
 - Natural environment improve the quality and connectivity of natural habitats;
 - Water supply and flooding Manage demand for and supply of water to reduce the expected impact of water shortages on consumers and on wildlife and reduce the risk of damage due to flooding;
 - Transport develop a transport infrastructure which supports more low carbon travel options for people in Reading and encourage non-car travel for all sectors of the population; and
 - Purchasing, supply and consumption reduce waste by supporting the reuse and repair of products and materials.
- 2.12 A new version of the Climate Change Strategy is in production to respond to the Climate Emergency and to set out local measures to help achieve the aim of a carbon neutral Reading by 2030. Planning policies will be part of a wide-ranging package of ambitious local measures that make up that strategy.

Reading Borough Local Plan

- 2.13 The Reading Borough Local Plan was adopted on 4th November 2019. One of the main objectives of the new Local Plan is to ensure new development and existing areas are sustainable, including reducing its effects on and adapting to climate change. The Local Plan requires development to both adapt to a changing climate and mitigate the worsening effects of climate change.
- 2.14 The following policies are the main policies supplemented by this document (full policy text is included in Appendix 3):

⁸ <u>http://www.reading.gov.uk/media/1232/Climate-Change-Strategy/pdf/Climate-Change-Strategy.pdf</u>

• CC2: Sustainable Design and Construction

This policy seeks improved sustainability performance of buildings by setting out BREEAM requirements for non-residential developments conversions to residential. It also sets out the general principles of sustainability in new development that applies to both residential and non-residential uses. Requiring the specified BREEAM levels will significantly contribute to achieving Reading's emissions targets, as well as mitigating the effects of climate change.

• CC3: Adaptation to Climate Change

This identifies measures including building orientation, shading, heating, ventilation, green or brown roofs and walls, planting and surface water runoff to deal with the effects of climate change. Where these measures are not appropriately incorporated, planners will consider whether or not this is a reason for refusal. This policy will ensure that development within the Borough is resilient in the face of climate change.

• CC4: Decentralised Energy

This policy requires developers to consider inclusion of decentralised energy infrastructure, increasing the amount of decentralised energy provision in the Borough. This will help to achieve a shift to sustainable energy consumption and production and covers a wide range of technologies that reduce dependence on a centralised network or grid.

CC5: Waste Minimisation and Storage

This policy requires developers to identify measures to minimise the generation of waste and to handle waste appropriately during the lifetime of a development. It will help to achieve the aims of the Council's Waste Minimisation Strategy⁹, as well as to comply with national policy, such as the Landfill Directive¹⁰.

• EN18: Flooding and Sustainable Drainage Systems

This policy directs development away from areas that are liable to flood. In areas of lower risk, development may move forward if it passes the exception test in the NPPF. It also requires major developments to incorporate Sustainable Drainage Systems (SuDS). This policy will help to protect people and property from flooding.

• H5: Standards for New Housing

This policy outlines standards for new-build housing, including those for sustainable design and construction. All new-build housing must be built to the higher water efficiency standard under the Building Regulations. All major new-build residential should achieve zero carbon homes and all other new-build housing must achieve a minimum 19% improvement over the 2013

⁹ <u>http://www.reading.gov.uk/media/4418/Waste-Minimisation-Strategy-2015---</u> 2020/pdf/HNL 15th March WMStrategy Revision Appendix B.pdf

¹⁰ <u>http://ec.europa.eu/environment/waste/landfill_index.htm</u>

Building Regulations target. This policy will help to deliver high-quality new homes and achieve Reading's emissions targets, as well as mitigate the effects of climate change.

- 2.15 The following policies provide further guidance to sustainable design and construction, but are not directly supplemented by this document:
 - CC1: Presumption in Favour of Sustainable Development

This policy ensures that planning decisions are taken in line with the Government's presumption in favour of sustainable development as articulated in the NPPF. It ensures that a positive approach is taken when considering development proposals in order to improve the economic, social and environmental conditions in the area.

• CC9: Securing Infrastructure

This policy ensures that development proposals mitigate all relevant impacts on local infrastructure in order to ensure that they are sustainable. It will help to ensure that infrastructure, services and facilities are delivered according to the priorities stated in the policy.

• EN16: Pollution and Water Resources

This policy prevents harmful development and mitigates the impacts of potentially polluting developments. It will ensure that damage to Reading's environment is avoided.

- 2.16 Applicants will be expected to adapt design and construction in order to make sustainability measures viable. If compliance cannot be achieved, applicants will need to demonstrate why not and will be expected to install the proportion of measures that are viable. Applicants must demonstrate that all options have been explored. In many cases, whole-life considerations may justify capital costs at the time of construction. For example, installation of energy-efficient technologies will likely decrease the electricity and gas costs for users over the lifetime of the development. It is recognised that, in some cases, for instance retail developments, the whole-life considerations may partly depend on the occupant, and may not be fully clear at application stage.
- 2.17 Planning practice guidance emphasises whole-plan viability testing rather than the testing of development schemes individuals:

"Where up-to-date policies have set out the contributions expected from development, planning applications that comply with them should be assumed to be viable. It is up to the applicant to demonstrate whether particular circumstances justify the need for a viability assessment at the applications stage".¹¹

¹¹ Paragraph 57, National Planning Policy Framework, Ministry of Housing, Communities and Local Government (July 2018).

https://assets.publishing.service.gov.uk/government/uploads/system/uploads/attachment_data/file/740441/ National Planning Policy Framework web accessible version.pdf

2.18 The Local Plan was subject to a whole plan viability test which concluded that all of the requirements in the Local Plan (including sustainable design and construction and housing standards) do not present a burden to developers that will stifle development.

3 SUBMISSION REQUIREMENTS

- 3.1 Applicants need to demonstrate how they will comply with the relevant policies in the Local Plan. This section outlines what information is required to be submitted at the pre-application stage, at application stage, and what aspects might be considered later by condition.
- 3.2 To comply with the relevant policies and standards on energy, a combination of measures including those for energy efficiency, energy conservation and inclusion of renewable or low carbon sources should be considered and factored in from the design stage onwards.
- 3.3 Sustainability Statements typically require the developer to consider all aspects of development form which can contribute to securing high standards of sustainable development from the outset, including but not limited to:
 - Energy efficiency and carbon emissions of the building;
 - Water conservation;
 - Flood risk and drainage strategy;
 - Community impacts;
 - Transport;
 - Health and Wellbeing including day-lighting analysis and thermal comfort;
 - Material usage, wastage, responsible sourcing and environmental impact, including embodied carbon;
 - Pollution issues, low NO_x, low global warming potential (GWP), reducing need for mechanical cooling;
 - Ecological aspects to enhance the proposed developments for flora and fauna; and
 - Best practice management of the site¹².
- 3.4 Energy Statements demonstrate how the energy related aspects of the proposed development actually meets the requirements of local planning policy and BREEAM energy and emissions standards. An energy statement would typically include the following information:
 - Energy efficiency of the building;
 - Baseline annual predicted energy demand of the development (regulated and unregulated);
 - Baseline annual predicted carbon emissions of the development (regulated and unregulated), the Target Emission Rate (TER);
 - The contribution of each proposed renewable energy technology;
 - Cost information of technically feasible low or zero carbon renewable technologies, including additional insulation, low carbon decentralised energy, heat pumps etc;
 - Feasibility of district or community heating;
 - Summary of the benefits of various energy technologies;
 - The total estimated reduction in the development's baseline carbon and/or energy emissions¹³.

¹² <u>https://www.energycouncil.co.uk/energy-sustainability-statements.html</u>

¹³ <u>https://www.energycouncil.co.uk/energy-sustainability-statements.html</u>

	Size of Development	Required Standard
New build residential	Minor (fewer than 10 dwellings)	19% improvement in the dwelling emission rate over the target emission rate, as defined in the 2013 Building Regulations
	Major (10 dwellings or more)	Zero Carbon (or if unachievable, a minimum 35% improvement in the dwelling emission rate over the target emission rate, as defined in the 2013 Building Regulations and planning contribution to offset remaining carbon emissions to zero)
Creation of new residential units through conversion from other uses and/or major refurbishment	Minor (fewer than 10 dwellings)	BREEAM 'Very Good'
	Major (10 dwellings or more)	BREEAM 'Excellent'
Non-residential development (including development for non- C3 residential)	Minor (less than 1,000 sq. m of floorspace)	BREEAM 'Very Good'
	Major (1,000 sq. m of floorspace or more)	BREEAM 'Excellent'
Non-residential refurbishment (including refurbishment for non-C3 residential)	Minor (less than 1,000 sq. m of floorspace)	BREEAM 'Very Good'
	Major (1,000 sq. m of floorspace or more)	BREEAM 'Excellent'

Table 3.1: Required level of sustainability standard

Additional information:

• For mixed-use development, depending on the specific mix, a combination of standards may be sought.

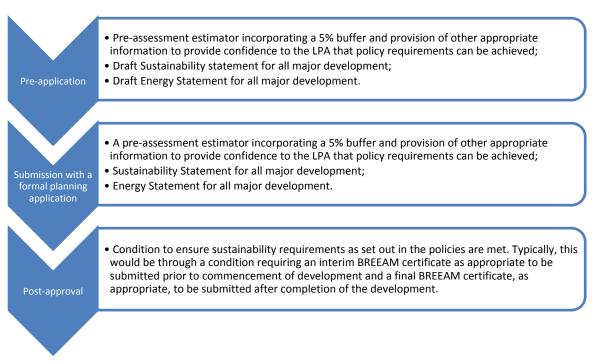
- Applications for change of use may fall to be considered as refurbishment depending on the level of internal alterations proposed. The appropriate approach with regards to sustainability will be considered on a case by case basis.
- Requirements in the table are subject to the caveats in the relevant policies (CC2 and H5) around viability and achievability.
- 3.5 Applications affecting some heritage assets may have difficulty achieving the required standard. For this reason, listed buildings, scheduled ancient monuments and buildings in a conservation area are exempt from the provisions of Part L of the Building Regulations where compliance would unacceptably alter their character and appearance. Where this is the case, requiring compliance with standards over and above Part L would clearly conflict with heritage policies in the Local Plan, in particular EN1, and would not be appropriate. Where there are proposals for conversions and refurbishments of listed buildings, scheduled ancient monuments or buildings in conservation areas where compliance with sustainability policies would unacceptably alter their character and appearance, appropriate measures that are sensitive to the heritage asset should be taken to achieve improvements to the performance of the building insofar as is possible. Current environmental performance of an asset to be converted or refurbished should be analysed in the first instance in order to support proposals using a 'whole house' approach. The first priority for listed buildings should be for non-invasive measures. Measures will depend on the significance of individual listed buildings. Historic England has published guidance on the application of Part L to historic buildings which will be of use in informing the approach¹⁴.

Non-Residential Development

- 3.6 The Building Research Establishment's Environmental Assessment Method is known as BREEAM Standards and is the most widely recognised method of assessing the environmental quality of building design. The Local Plan requires BREEAM standards to be achieved for non-residential development, non-C3 forms of development such as student accommodation or residential care, and conversion to residential.
- 3.7 Paragraph 4.1.4 of the Local Plan recognises, however, that:
 - "... some types of development, such as industrial uses, warehouses and schools might find it more difficult to meet these standards. In these cases, developments must demonstrate that the standard to be achieved is the highest possible for the development, and at a minimum meets the BREEAM 'Very Good' standard."
- 3.8 Experience has shown that once the final details of a scheme are established, in virtually all cases credits will be dropped during the process of design and construction. This could mean that the proposal fails to comply with the policy requirements and is therefore important to incorporate a 'buffer' into the pre-assessment estimator. A 'buffer' is an over allowance of credits or contingency. This is designed in at the pre-assessment stage to ensure that if some aspects of the design cannot be achieved and credits are dropped once progression is made to later stages of the design and construction of the development, the BREEAM level set out initially is achieved. The 'buffer' is important to ensure the development as built complies with local plan policies. A 5% buffer should be included in the pre-assessment estimator.

¹⁴ https://historicengland.org.uk/images-books/publications/energy-efficiency-historic-buildings-ptl/heag014-energy-efficiency-partll/

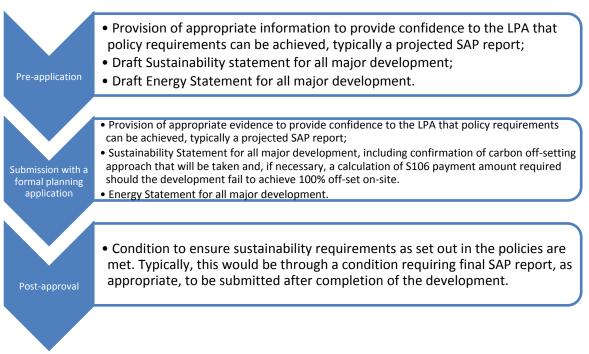
Table 3.2: Summary of BREEAM submission requirements at each stage of application process




Residential Development

3.9 For residential development of ten dwellings or more, the Local Plan requires 'Zero Carbon' development, unless it can be clearly demonstrated that this would render a development unviable. Zero carbon homes is an achievable standard that, until recently, was intended to be a national requirement in the Building Regulations. It is required through planning policy for major residential new build development, and the viability of this approach was tested through the Local Plan and was not found to place an unreasonable burden on development. The paragraphs below describe the requirements in more detail.

Table 3.3: Summary of Zero Carbon Homes submission requirements at each stage of the application process



- 3.10 New build housing on sites less than 10 dwellings will achieve at a minimum a 19% improvement in regulated emissions over the target emission rate, as defined in the 2013 Building Regulations unless it can be clearly demonstrated that this would render a development unviable.
- 3.11 In achieving Zero Carbon Homes for major residential developments, the preference is that new build residential of ten or more dwellings will achieve true carbon neutral development on-site. If this is not achievable, it must achieve a minimum of 35% improvement in regulated emissions over the Target Emissions Rate in the 2013 Building Regulations, plus a Section 106 contribution of £1,800 per remaining tonne towards carbon offsetting within the Borough (calculated as £60/tonne over a 30 year period). £60 per tonne of carbon is a nationally-recognised price of carbon and reflects the amount established by the Zero Carbon Hub¹⁵. Based on a review of other Local Planning Authorities (LPA) carbon pricing¹⁶, £60 is the amount used by a majority of LPAs and is lower than the £95/tonne proposed in the new draft London Plan¹⁷. The following calculation should be used to determine contribution:



¹⁵ Next Steps to Zero Carbon, DCLG, 2013. <u>https://www.gov.uk/government/consultations/next-steps-to-zero-carbon-homes-allowable-solutions</u>

¹⁶ <u>https://www.london.gov.uk/sites/default/files/london_carbon_offset_price_-_aecom_.pdf</u>

¹⁷ https://www.london.gov.uk/what-we-do/planning/london-plan/new-london-plan/download-draft-londonplan-0

For example:

For a recent example of a 68m² mid-floor flat:

TER as defined in the Building Regulations 2013 (fuel factor = 1.0)	16.10 kg CO ₂ /m ² /yr.
35% of TER improvement required on-site	5.635 kg $CO_2/m^2/yr$.
65% of TER to be offset through S106 contribution	10.465 kg CO ₂ /m ² /yr.
(65% of TER) x total square metres = total excess CO_2 emissions annually	711.62 kg CO ₂ /yr. = 0.71162 tonnes CO ₂ /yr.
Annual excess CO ₂ emissions x £1800 = S106 contribution	£ 1280.916

- 3.12 The price per tonne of CO_2 may be reviewed over time in order to account for the effects of inflation, the decreasing carbon intensity of the electricity grid or other changes in the future.
- 3.13 The approach means that in most cases, the assessment required to satisfy Part L of the Building Regulations will need to be carried out at the application stage, rather than afterwards. The financial contributions towards carbon offsetting will be secured through a S106 agreement. In order to account for the performance gap between a building as designed and as occupied, the as-built SAP assessment for major developments will need to be carried out after occupation. As a baseline, the Section 106 agreement will usually require submission of the as-built assessment at the latest six months after first occupation, unless a different timescale is agreed with the Council to reflect the characteristics of the development. This assessment will inform the final contribution due.
- 3.14 Contributions will be ring-fenced for projects which deliver a carbon saving in Reading, including energy-efficiency improvements or renewables projects. The carbon saving will need to be at least equivalent to the amount of carbon offset via the financial contributions. The Council will keep the projects that will benefit under review, as the relative carbon savings and value for money may change over time. It is not for this SPD to specify exactly which projects will benefit. However, an initial list of possibilities would include (but is not limited to):
 - Upgrading and retrofitting of existing housing;
 - Home visits for energy saving advice that leads to installation of energy efficiency saving measures;
 - Installation of heat pump based heating system where carbon emission savings can be demonstrated;
 - Generating and supporting renewable and low carbon energy and heat projects;
 - Provision of grants for renewable energy and energy efficiency;
 - Energy projects for community buildings, e.g. solar panels;
 - Installation of electric vehicle charging infrastructure; and
 - Tree planting and greening measures.
- 3.15 Most projects funded through the offset fund are not 'infrastructure' as covered by CIL¹⁸, and therefore require a Section 106 agreement. Projects funded by the offset fund can also maximise co-benefits, such as alleviating fuel poverty, reducing

¹⁸ http://www.reading.gov.uk/media/6385/Community-Infrastructure-Levy-Regulation-123-List/pdf/Approved_Regulation_123_List_March_2017.pdf

energy bills, improving air quality, providing heat for vulnerable residents, increasing the efficiency of public sector buildings and reducing operations costs. The Council will report on how contributions have been used through its Annual Monitoring Report, published in December each year.

3.16 The policy position is that off-site carbon offsetting will be in the form of a financial contribution. Any proposals to diverge from the policy and offset the remaining carbon through non-financial means, for instance through off-site renewable energy, will need to be clearly justified at application stage in terms of how much carbon it would offset, and must be over and above measures that would have been taken in any case or to comply with other policies.

Explanation of Detail Required at Each Stage of the Application Process

Pre-application

Pre-assessment estimator

- 3.17 The purpose of a pre-assessment estimator, or as-proposed SAP assessment, is to help provide confidence to the LPA that the requirements of the Local Plan have been considered and can be met. Pre-assessment estimators or as-proposed SAP assessments are typically completed prior to the final details of the scheme being established. Where an applicant for minor development does not feel they would be in a position to submit a pre-assessment estimator, it would be the applicant's responsibility to provide alternative information to the LPA so the decision-maker can be confident that the requirements will be met. However, a pre-assessment estimator is the recommended approach for all applications which require a BREEAM assessment as specified in table 3.2, whilst an as-proposed SAP assessment is recommended for new-build residential.
- 3.18 The response to any pre-application enquiry will be made on the basis of the information provided and if this changes then those comments may not still be relevant.
- 3.19 It will not be sufficient to submit a pre-assessment estimator achieving the bare minimum, then compliance subsequently being lost before occupation with applicants relying on the fact that they have tried and then found that costs exceed previous expectations. Full compliance with the policy requirements is expected in all cases.

Draft Sustainability Statement at pre-application stage

3.20 Draft Sustainability Statements typically require the developer to consider all aspects of development form which can contribute to securing high standards of sustainable development. Planning applications should be accompanied by the Sustainability Statement based on the sustainability checklist. In Reading the requirements of the Sustainability Statements should follow as appropriate one or both of the sustainability checklists included in Appendix 1 of this document. These checklists have their requirements based on the BREEAM standards but are not a complete repetition of these requirements. They are intended to help provide pointers as to the types of considerations that the development should be taking into account in order to achieve the relevant standards to comply with policies in the Local Plan.

- 3.21 The Sustainability Statement should focus on the questions posed in the relevant checklist. Completion of a Sustainability Statement helps to demonstrate the applicant's commitment to sustainable design and construction.
- 3.22 This should be submitted, preferably at the pre-application stage to help applications focus on and highlight the main sustainability achievements of their proposal. Consideration at the pre-application stage will help applicants focus on the fact that sustainability measures should not be 'bolted on' or incorporated retrospectively to an existing design, but in order to be as successful as possible, must emerge as part of the design process.
- 3.23 This will also help ensure that sustainability measures are as cost effective as possible. By retrofitting such measures, there is a significant risk that the cost could substantially increase, raising the likelihood of not being able to achieve proposed measures.¹⁹
- 3.24 Whilst pre-application enquiries will be considered without a Sustainability Statement accompanying the submission, it is very much in the applicant's interest to submit a statement and ensure it is considered at this stage.

Draft Energy Statement

- 3.25 An Energy Statement should be submitted with all major developments. The Energy Statement demonstrates how the energy related aspects of the proposed development actually meets the requirement of policies CC2, CC4 and H5. The Energy Statement provides the specification for meeting the required energy targets including a calculation of the carbon emissions for a development. These shall be calculated as detailed in part L of the building regulations and the relevant BREEAM Standard or Zero Carbon Homes, where required. The Energy Statement should explain how the carbon dioxide reductions will be achieved and importantly, which renewable energy technologies/low carbon energy sources have been considered and dismissed, clearly explaining the reasons for this. The Energy Statement should also state the S106 contribution required to achieve zero carbon homes according to the calculations in the next section.
- 3.26 The Energy Statement will help demonstrate to the Council that thought has been given to how the energy reductions required to meet the BREEAM requirements will be achieved. Clear consideration of these details at the stage can help ensure the applicant can build the proposal in the way intended without issues over sustainability aspects arising later. This could result in the design having to be reconsidered, which would have clear cost implications.
- 3.27 A draft Energy Statement should be submitted at the pre-application stage to demonstrate how energy will be considered and incorporated as part of the proposal. As for Sustainability Statements, whilst a pre-application enquiry can be considered without a draft Energy Statement, this will affect the quality of advice that can be given and it is in the applicant's interest to submit a statement to be considered at this stage.

¹⁹ Unless it can be demonstrated that sustainability measures have been incorporated into the design of the building from the outset, substantially less weight will be given to any viability information submitted, attempting to justify a development's failure to comply with policies CC2 or H5 of the Local Plan and other relevant policy. However, the expectation will be that the requirements of CC2 or H5 are non-negotiable.

Submission with a formal planning application (including outline applications)

Pre-assessment estimator

3.28 At the formal planning application stage, the LPA needs to be confident and have the evidence to demonstrate that any proposal being approved can actually meet the policy requirements of the Local Plan. As at the pre-application stage, a preassessment estimator is the recommended approach for all sizes of applications to accord with policies CC2 and H5 of the Local Plan. Again, where an applicant for minor development does not feel they would be in a position to submit a preassessment estimator or as-proposed SAP assessment, it would be the applicant's responsibility to provide alternative information to the LPA, in order to ensure that the LPA is confident that the requirements of CC2 and H5 can be met.

Sustainability Statement at application stage

3.29 For major applications, a Sustainability Statement based on a sustainability checklist should be submitted at the submission stage. Where no Sustainability Statement was submitted at the pre-application stage, it should still be submitted at the submission stage. Applicants should note that where a Sustainability Statement is produced only at the submission stage, it will be substantially harder to demonstrate that relevant sustainability measures have been incorporated into the design from the outset, given that by the time an application reaches formal submission stage.

Energy Statement at application stage

- 3.30 The Energy Statement should be finalised by the application stage. As outlined above, the comments made in response to any pre-application enquiry will be given on the basis of the information provided at the pre-application stage, and if this changes, those comments may no longer be relevant. Pre-applicants may therefore wish to finalise their Energy Statement at the pre-application stage to avoid issues arising at the submission stage.
- 3.31 As with the Sustainability Statement, applicants should note that where an Energy Statement is not submitted at the pre-application stage, it will be substantially harder to demonstrate that relevant sustainability measures have been incorporated into the design from the outset.²⁰

Post Approval Stage

3.32 A condition/s will be attached to any permission granted requiring a BREEAM sustainability assessment and/or Final/As-Built Building Regulations Compliance Report. This information will include final data on predicted carbon emissions from the building. Unless there is a particular need for another approach for a development, this would typically be in two stages. Firstly, a condition will require an Interim BREEAM Certificate or design stage SAP assessment to be submitted prior to commencement of development demonstrating that the development will be built in accordance with the pre-assessment estimator and

²⁰ Unless an appropriately completed Energy Statement has been completed and submitted with an application, it is unlikely to be possible to put forward a viability justification for failing to comply with relevant policy. The expectation will be that the requirements of policies CC2 and H5 are non-negotiable.

meet the requirements of CC2 or H5. Secondly, a condition will typically require that a Final BREEAM Certificate and/or Regulations Compliance Report or as built SAP assessment is submitted after completion. Whilst this would ideally be prior to occupation of the development, it is accepted that, due to capacity issues and the need to ensure the performance can be accurately measured, it can take some time to produce a final assessment. In such cases, a timescale of six months after first occupation may be more appropriate, and, in the case of major residential, this will tie in with the trigger points for a Section 106 contribution.

3.33 Development that fails to comply with a condition may not be considered to be lawful development and risks enforcement action.

Standard Assessment Procedure (SAP) assessment

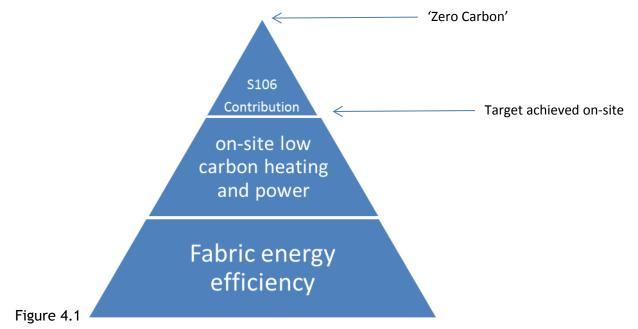
3.34 Where a SAP assessment is required to demonstrate compliance with policy H5 for new-build residential, applicants are expected to use SAP 2012 carbon emission factors, as well as updated (SAP 10) carbon emission factors, to assess the expected carbon performance of a new development. Applicants should undertake this approach until such time as central government adopts the new Building Regulations, at which point only SAP 10 emission factors shall be used. Applicants should continue to use the current Building Regulations methodology for estimating energy performance against Part L 2013 requirements as set out in Policy H5 but with the outputs manually converted for the SAP 10 emission factors²¹. This is for demonstrating performance against planning policy targets and is separate to Building Regulation compliance.

²¹ The GLA uses a spreadsheet to calculate the conversion to the SAP 10 emission factors, which will be useful, and which can be found on their website:

https://www.london.gov.uk/sites/default/files/copy_of_gla_carbon_emission_reporting_spreadsheet_v1.1.xls x

4 ENERGY EFFICIENCY

- 4.1 This section outlines some of the methods that may be used to meet the requirements of policies CC2-CC5, EN18 and H5. The elements listed below are not absolute requirements, but should nonetheless be considered by applicants.
- 4.2 Fabric improvements are much more likely to ensure long-term carbon reductions and are generally achieved at lower cost than on-site generation. Therefore, applicants should seek to improve fabric efficiency in the first instance.



Solar Gain

4.3 Passive and active solar gain can make a significant contribution towards the lighting and heating of a building. Different approaches to maximising passive and active solar gain are needed depending on the size and use of buildings. To maximise access to the sun, buildings should have their main elevations facing within 30° of due south (either to the east to maximise morning sunlight or to the west to maximise evening sunlight). A slight easterly orientation has advantages over a south-westerly position due to the fact that it maximises early morning light and heat gains while reducing the possibility of overheating on a summer afternoon or evening. Main living or working spaces with maximum occupancy should be located on southerly facing elevations to make the best use of solar gain. Rooms with lower occupancy, such as toilets, cloakrooms and storage space that require less heating should be located on the northern side of the building. Rooms that contain machinery or equipment that generate heat should also be located on the northern sides of buildings. To minimise the requirements for additional space heating, elevations to the south should have increased areas of glazing compared to those facing north. Care must however be taken to prevent excessive solar gain, particularly in the summer, with a building requiring the unnecessary use of energy to cool the internal environment, although this must be balanced against maximising solar gain in the winter. Carefully designed natural ventilation is important. Landscaping, in particular design of natural shading by trees and plants, also has a role in energy efficiency. Applicants should seek detailed technical advice as this SPD is not intended to serve as a technical guide. The measures described above simply represent examples of possible strategies.

Natural Day Lighting

4.4 Coupled with solar gain, natural day lighting can reduce the energy demand for new buildings through the controlled entry of natural light through windows, skylights, atria, sun pipes and other building envelope components. The day lighting benefits of large areas of glazing need to be considered against the thermal and other properties of glazing.

Ventilation

4.5 Maximising natural ventilation is appropriate in most circumstances and is usually a more sustainable option than air conditioning systems, albeit that a building should be able to be made airtight to reduce energy demand for heating or cooling in extreme weather. The simplest method is to create opportunities for cross ventilation. Openings on opposing (or even adjacent) walls can draw air through a space. Windows should be openable if possible, and trickle vents or other such devices should be installed to provide controllable background ventilation. Mechanical ventilation may be required to supplement natural ventilation but this should be very energy efficient, requiring only small levels of energy to run, yet achieve significant benefits in a development. Natural ventilation can also be achieved through the use of 'passive stack effect' and pressure differentials to bring cool fresh air form outside the building without the use of mechanical systems. Design should ensure that cool air is introduced in summer and warm air in winter in order to reduce heating and cooling loads.

Thermal Mass

4.6 The use of internally exposed thermally massive materials with a high specific heat capacity can have beneficial effects through their ability to absorb solar radiation received during the winter months and to store cool air absorbed during the night in the summer months. Generally, heavy materials such as stone and concrete have a high specific heat capacity whilst more lightweight materials such as wood have a lower specific heat capacity. Thermally massive materials should be located inside the insulated layer so that the internal air temperatures can benefit from the diurnal and day to day stabilising effects. Thermal mass located externally could be utilised to precondition incoming ventilation. Earth sheltered housing, where it can be achieved, may provide an opportunity to build on challenging sites and will benefit from low temperature variations.

Insulation

4.7 To maximise energy efficiency the heat losses from the building envelope must be kept to a minimum with high levels of airtightness. Heat loss can be prevented by applying high levels of insulation to the roof, walls and floors. Heat loss from windows can be further reduced through double or triple glazing, however, adequate ventilation is always a requirement, and avoids condensation problems.

Green and Brown Roofs

4.8 A green roof is a roof of a building that is partially or completely covered with vegetation and a growing medium, planted over a waterproofing membrane. It may also include additional layers such as a root barrier and drainage and irrigation systems. Brown roofs work on the same concept but with a broken substrate, e.g.

broken bricks replacing the organic growing medium. Green and brown roofs can also provide buildings with greater thermal mass, i.e. prevent heat loss in winter as well as keeping buildings cool in summer. They are therefore an important example of the kind of technique that can help with adaptation to climate change. They also provide important habitats for wildlife and reduce the speed at which rain water runs off buildings as the vegetation absorbs some rainwater. Where green roofs increase the embodied carbon in a building and have running/maintenance costs through energy and water use, the associated carbon impacts should be accounted for in any such proposals. This also applies to green walls below.

Green walls and living walls

- 4.9 A green wall is a wall, either free-standing or part of a building that is partially or completely covered with vegetation and, in some cases, soil or an inorganic growing medium. The vegetation for a green façade is always attached on outside walls; with living walls this is also usually the case, although some living walls can also be green walls for interior use.
- 4.10 Living walls may also be a means for water re-use. The plants may purify slightly polluted water by absorbing the dissolved nutrients. Bacteria mineralise the organic components to make them available to the plants. Living walls are particularly suitable for cities, as they allow good use of available vertical surface areas. They are also suitable in arid areas, as the circulating water on a vertical wall is less likely to evaporate than in horizontal gardens. The living wall could also function for urban agriculture, urban gardening, or for its beauty. It is sometimes built indoors to help alleviate poor indoor air quality.

Landscaping and Energy Efficiency

4.11 Landscaping should be carefully considered in the design of garden space. If solar gain is needed, any trees that need to be retained as part of the development should ideally be sited in relation to the development so that they are not overshadowing the new development. However, planting can also help avoid overheating in the afternoon. If solar gain is not needed, trees can provide important cooling benefits and help a building to adapt to a warming climate. A careful balance must be struck between shading and solar gain.

Energy Efficient Appliances

4.12 Appliances provide heat, light and other essential services and are major consumers of energy. The careful choice of appliances can reduce energy demand, and therefore costs, significantly. Domestic properties should as far as possible use the most energy efficient appliances, in particular energy and water efficient white goods.

5 CLIMATE CHANGE ADAPTATION

- 5.1 In the UK the main impacts of climate change have been identified as:
 - Warmer, wetter winters;
 - Hotter, drier summers;
 - Extreme rainfall events possibly happening more often;
 - An increase in the frequency and intensity of extreme weather events;
 - Rising sea levels;
 - Possible intensification of the urban heat island effect; and
 - Higher wind speeds.

In Reading, many residents already experience difficulty heating and cooling their homes. These issues may worsen with climate change. Adaptation measures will help to achieve Reading Borough Council's Corporate Plan aim of improving access to decent housing to meet local needs. This SPD will help to improve Reading's housing stock and make it fit for the future.

- 5.2 It is vital that the effects of climate change are considered over the lifetime of a development, especially with regard to its location and design. If they are not, then the long term sustainability and fitness for purpose of the development could be compromised.
- 5.3 Adaptation means altering lifestyles, communities, physical environment and infrastructure to respond to climate change. Adaptation often includes building up the capacity to adapt as well as minimising, adjusting to and taking advantage of the consequences of climatic change.

Contribution of Trees and Landscaping

- 5.4 Trees and woodlands can provide a significant contribution to helping adapt to and minimise the impacts of climate change, through helping to reduce flood risk, improving air quality through absorption of vehicle emissions and providing wildlife corridors. They can help to dissipate the impact of heavy rainfall, reduce urban temperatures, and provide shade and protection against the detrimental effects of sunlight. The preference will be to, where possible, use large canopy species that provide more benefits for climate adaptation. There will also be a need to use tree species that can themselves adapt to changing climate conditions particularly the higher temperatures and potential drought conditions in summer.
- 5.5 Deciduous trees in particular are very beneficial. They allow sunlight to reach buildings during the cooler winter months and protect from sunlight (UV) and overheating during the warmer summer months. Species selection, siting and maintenance should be carefully considered to maximise the ecosystem benefits of trees on a development site, and to avoid shading solar panels or blocking drainage systems with leaves.
- 5.6 When combined with other measures, or integral, as part of sustainable urban drainage schemes, trees have a major role to play in both the development of green infrastructure and reduction of flood risk relating to new development, alongside other landscaping, such as green roofs.
- 5.7 A two pronged approach will be required. Firstly, applicants will be expected to demonstrate how their landscaping plan has taken into consideration the impacts of climate change with regards to their species selection, location of planting and in terms of the management of the landscaping. Secondly, applicants should ensure

that trees and landscaping play a role in helping to mitigate the impacts of climate change through integration of planting within SuDS provision as opposed to a separate provision, i.e. tree pits and landscape areas as attenuation features. This will require, for example, specific tree pit design, linked tree pits where feasible and linking of green roof runoff into tree pits. This will be expected as the default position and non-green SuDS provision only accepted where justified.

5.8 Local Plan policies seek to avoid development that would significantly undermine current levels of soft landscape provision, particularly tree cover as this is likely to be damaging to climate change adaptation strategies. Conversely, the introduction of well-planned and well maintained urban tree cover can greatly increase the adaptive capacity and resilience of urban areas.

6 WATER MANAGEMENT

Reducing consumption

- 6.1 Water consumption in the South East has grown significantly in recent years, and the region has the highest per capita consumption rate in the UK. The reasons for this growth in consumption include the greater use of water intensive white goods such as washing machines and the growth in the number of households. As such, it is important to improve efficiency in the use of water and conserve water supplies. Furthermore, a significant part of the Reading area is at risk of flooding, being located within the floodplain, and minimising the risk of flooding is therefore essential.
- 6.2 The Government has set a small number of 'optional' national standards over and above the Building Regulations minima, which include water efficiency. Local Planning authorities can choose to apply the higher 'optional' standard in their area through incorporating a policy in a Local Plan. RBC has chosen to include the optional water efficiency standard in policy H5. For clarity, the higher water efficiency standard set out in the Building Regulations is 110 litres per person per day.²²
- 6.3 Installing water saving devices can reduce consumption levels considerably. These include low flush toilets, aerating taps and low flow shower heads. Developers are encouraged to engage with water utility companies at the earliest opportunity in order to ensure that water and waste water provision is considered at an early stage in the design of development.
- 6.4 Provision of water butts or community storage facilities to collect rainwater is a simple low cost measure. Where possible, roof areas should drain to a single down pipe supported by a water butt. Green roofs can help retain up to 60% of rainwater which is returned to the atmosphere via plants (evapotranspiration reducing the amount of water filling sewers and being processed). The remainder gently trickles off buildings and helps to prevent flash flooding. Untreated rainwater can be used for watering plants, gardens and topping up garden ponds. Rainwater should be treated using filtration if the water is used for toilet flushing or cleaning.
- 6.5 Buildings can be designed to allow recycling of grey water for purposes that do not require mains supplies such as flushing toilets and gardens/green space irrigation, and policy CC2 states that this should be included where systems are energy and cost-effective. This must comply with relevant regulations. It should be noted that the use of grey water for some non-potable uses such as washing up will normally require physical and chemical processes to ensure that they remove pathogenic micro-organisms.
- 6.6 There can be tensions between energy improvements and water efficiency. For instance, water-cooled chiller systems for building space cooling supply, although efficient in energy terms, can consume large volumes of water. For the avoidance of doubt, developments should meet all relevant parts of the policies, so the water consumption aspects of the policy should not be breached in order to meet energy requirements.

²² Where references to the Building Regulations in the policy change, the requirement shall be taken to refer to the most up-to-date standard.

Sustainable Drainage Systems (SuDS)

- 6.7 Implementation of the SuDS approach, as opposed to conventional drainage systems, provides several benefits, and is a requirement for major development. Appropriately designed, constructed and maintained SuDS can improve the sustainable management of water for a site by reducing peak flows to watercourses or sewers and potentially reducing the risk of flooding downstream, improve water quality by removing pollutants from diffuse sources and reducing potable water demand through rainwater harvesting.
- 6.8 In the past, traditional drainage has contributed to habitat disruption and pollution. SuDS are made up of one or more structures built to manage surface water runoff and are a mandatory requirement for major development according to national guidance. Used in conjunction with good site management, these systems prevent flooding and pollution. SuDS should ensure that development does not result in any additional surface water run-off when compared to the site pre-development. SuDS improve water quality and can provide other social, environmental and economic benefits for residents and developers. On extensively contaminated sites, some SuDS techniques may be difficult to achieve.
- 6.9 This SPD is not intended as a detailed design guide. Applicants should refer to the CIRIA SuDS Manual C753²³.
- 6.10 All major developments must incorporate SuDS as appropriate (as outlined in Policy EN18: Flooding and Sustainable Drainage Systems of the Local Plan) and in line with the Government's Technical Standards²⁴. Smaller schemes are encouraged to incorporate SuDS, where possible. SuDS must be integrated into designs from the beginning and early discussions with the Local Planning Authority are highly encouraged, as this can prevent issues during the application stage especially on large sites.
- 6.11 The Government's Technical Standards state minimum technical standards in terms of peak flow control, volume control and flood risk. SuDS should also contribute to biodiversity and create habitats that can be included as part of wider green infrastructure. Integrating SuDS should improve the visual quality of the area and increase amenity value. Opportunities to retro-fit SuDS into redevelopment of existing sites should be considered.

Permeable Surfaces

6.12 In most types of concrete and paving, the stability of the surface is maintained by excluding water from the underlying soil. The vast area of impermeable surfaces created by modern development increases the water runoff and risk of surface water flooding. It may also add to problems of pollution downstream from urban areas. Permeable surfaces can resolve this issue. These are surfaces that water can pass through, such as gravel, reinforced glass and concrete that has been designed with a system of voids.

²³ A free copy of the manual is available for download at

https://www.ciria.org/Resources/Free_publications/SuDS_manual_C753.aspx ²⁴ https://www.gov.uk/government/publications/sustainable-drainage-systems-non-statutory-technicalstandards

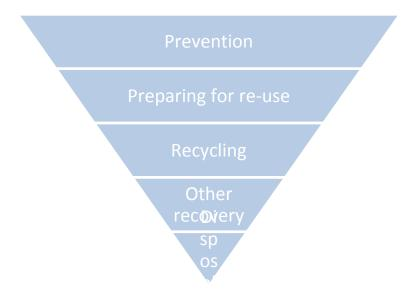
6.13 Permeable pavement is an alternative to conventional paving in which water filters through the paved structure rather than running off it. Both the surface and the subgrade need to be designed with this function in mind. Water may be allowed to infiltrate directly into the subsoil where conditions are suitable. Alternatively, it can be held in a reservoir structure under the paving for re-use, infiltration or delayed discharge.

7 WASTE REDUCTION

- 7.1 Policy CC5 of the Local Plan requires that development should demonstrate measures to minimise the generation of waste in the construction, use and life of buildings. Development should also promote more sustainable approaches to waste management, including re-use and recycling of construction waste and promotion of layouts and designs that provide adequate space to facilitate waste storage, re-use, recycling and composting.
- 7.2 The Council's Waste Minimisation Strategy 2015 2020²⁵ sets out how Reading will improve the way it manages waste with a growing population, an increase in the number of households and limited resources. The strategy was developed under the re3 joint waste partnership and reflects the re3 Joint Waste Strategy with the aim of slowing the projected growth in waste in the Borough.
- 7.3 Waste reduction, however, is not solely a planning issue, but planning has an important role to play in helping the Borough achieve the waste reduction targets. As identified in policy CC5 of the Local Plan, there are two aspects to minimising the generation of waste; firstly reducing waste during construction to include reuse and recycling of construction waste, and secondly minimising the generation of waste during the use and life of buildings to include the provision of adequate facilities for waste storage.
- 7.4 Examples of low-impact building materials include timber, earth, straw, secondary aggregates and recycled products. Plastic, steel and aluminium, for example, are higher-impact materials. If possible, materials should be produced locally and from sustainable or certified sources (e.g. timber certified by the Forest Stewardship Council.)

Waste Hierarchy

7.5 There are three basic strategies for dealing with waste: reduce (i.e. avoid or prevent), re-use, recycle, and only as a last resort, dispose. This hierarchy is outline below²⁶.



²⁵ <u>http://www.reading.gov.uk/media/2525/WM-Strategy/pdf/WM_Strategy.pdf</u>

²⁶ Guidance on Applying the Waste Hierarchy, DEFRA, 2011.

- 7.6 Waste minimisation sits at the top of the hierarchy, making it the primary objective in any waste strategy.
- 7.7 The UK Government has introduced a landfill tax, aggregate levy and other waste management regulations to encourage the diversion of waste from landfill, promote re-use and recycle strategies and emphasis environmental responsibilities²⁷.

Measures that Applicants Should Consider

7.8 Measures that applicants should consider to achieve the requirements of policy CC5 could include:

Reducing waste during construction

- A Site Waste Management Plan (SWMP) should be developed at the preapplication stage to inform the adoption of good practice waste minimisation in design. The SWMP sets targets for waste reduction and recovery based on an assessment of the likely composition and quantity of waste arising and identification of the most significant cost-effective options for improvements. This should be supplemented by information on how the targets would be achieved during construction activities and how the actual levels of waste reduction and recovery would be monitored for comparison with the targets set.
- Re-use and refurbish buildings where possible and appropriate, rather than demolishing existing buildings and redeveloping them.
- Re-use building materials where possible. This is already often done when works are carried out to historic buildings to ensure materials match and the character and appearance is conserved. This can reduce the environmental impact of new development through a reduced demand for new materials and reduced levels of waste to be disposed of in landfill sites.
- Where demolition is appropriate, a strategy should be devised for the handling and re-use or disposal of demolition waste. This should include an audit of the materials present on site and an assessment as to the extent to which they could be put to use in the new development or in other developments elsewhere. By re-using demolition waste, the environmental impact of new development can be reduced and savings can be made on the costs of landfill.
- Developers should outline where they will be transporting waste to in order to ensure they are considering the most appropriate option and transporting waste the minimum journey possible.
- Developers should be encouraged to use recycled and secondary aggregates in construction, thereby reducing the demand for virgin material. This could help to secure a credit under the BREEAM standard.
- New building materials should not be over-ordered. Better communication between building professionals should be developed to ensure exact calculations of required materials are made to help ensure waste is prevented.
- Just-in-time delivery strategies can further reduce waste that is developed by improper storage and damage of materials. Materials that can be re-used

²⁷ <u>https://www.gov.uk/green-taxes-and-reliefs/landfill-tax</u>

or recycled need to be identified early on in the build process and segregated for easy storage, collection and transfer.

Minimising waste during the use and life of buildings

- Submission of plans illustrating adequate space to facilitate waste storage, re-use, recycling and composting. This forms a mandatory element of the BREEAM standards. Residents must be provided with adequate storage for residential waste.
- Appropriate development (e.g. residential, education, etc) should seek to incorporate facilities to compost household waste, reducing the amount of household waste sent to landfill.
- Adequate provision for both internal and external storage of waste should be provided. This space should be an integral part of the design of the proposal and not merely added on at the end of the process.
- Development should consider the incorporation of the following strategies within the developments to help reduce waste:
 - Greywater recycling
 - On site food composting
 - Off-site recycling facilities
- 7.9 Although some aspects of water consumption are dealt with elsewhere in this document, some parts overlap with this waste section and are therefore referred to here. As mentioned above, the BREEAM standards have waste categories, helping applicants achieve the requirements of policy CC5 of the Local Plan.
- 7.10 The Government has recently published the Resources and Waste Strategy Policy Paper for England²⁸. Applicants should review these policy intentions in order to future-proof plans for development.

²⁸https://assets.publishing.service.gov.uk/government/uploads/system/uploads/attachment_data/fi le/765914/resources-waste-strategy-dec-2018.pdf

8 DECENTRALISED ENERGY AND DISTRICT HEATING

Local Plan Requirements

- 8.1 Policy CC4 of the Local Plan deals with decentralised energy, and expects developments of more than 20 dwellings and/or non-residential development of over 1,000 sq m to consider the inclusion of decentralised energy provision, within the site, unless it can be demonstrated that the scheme is not suitable, feasible or viable for this form of energy provision. It also expects developments of over 10 dwellings or more or non-residential development of 1,000 sq m or more to link into an existing district energy network, where one is present within the vicinity of an application site, or demonstrate why this is not feasible.
- 8.2 There are particular issues worthy of further guidance in terms of District Heating (DH). The supporting text to the policy in particular (paragraph 4.1.15) states that air-source or ground-source heat pumps should be considered in the first instance, as these methods are less carbon intensive than CHP.

Combined Heat and Power

- 8.3 The background to the approach to CHP is the fact that the proportion of the UK electricity grid that is from renewable energy has grown significantly in recent years, with 30% of all generation from renewables in 2018, with an additional 20% coming from nuclear (a zero-carbon power source). This means that there is an ongoing decarbonisation of the grid. This has implications for the efficacy of carbon reductions from gas-fired CHP. It is estimated that by 2030 the electricity generated by CHP engines will be more carbon intensive than use of gas boilers for buildings, which will make gas-fired CHP redundant as a carbon-saving measure. Combustion-based CHP is also a significant contributor to poor air quality.
- 8.4 Combustion-based CHP should therefore be avoided. An acceptable CHP approach involves fuel cells producing electricity through the electrochemical reaction of hydrogen and oxygen, which produces heat as a by-product. These can use a range of fuel sources, including natural gas, hydrogen and biofuels. The commercial readiness and viability of these technologies differs, and not all will be realistic in the short term, but there is potential for this to change during the lifetime of this SPD.

Ground-Source and Air-Source Heat Pumps

- 8.5 The preference for air-source and ground-source heat pumps over CHP is set out in the Local Plan, but in general GSHPs should be investigated as a priority over ASHPs. This is because they enable greater seasonal efficiencies.
- 8.6 Evidence should be provided at the detailed planning application stage where GSHP systems are discounted, and ASHP systems selected, with the following technical analyses:
 - Calculated system seasonal efficiency comparison;
 - Evidence of any constraints on boreholes related to existing utilities or other sub-surface infrastructure;
 - Borehole spatial constraints; and
 - Any other technical reasons why GSHP cannot be progressed and ASHP must be taken forward as the primary heat technology.

Town Centre District Heating

- 8.7 Element Energy was commissioned by RBC to undertake a heat mapping and energy masterplanning study for Reading town centre. The number of anticipated redevelopment sites and existing density of domestic and non-domestic energy uses present an opportunity to establish heat network schemes.
- 8.8 Based on heat mapping and constraints analysis, the following four clusters were identified as potentially suitable for heat network schemes:

Cluster	Relevant Local Plan site allocation
North of the station - centred on the large Royal Mail redevelopment and could include the current SSE building and the Coopers sites, as well as existing retail space in Vastern Court Retail Park and large office buildings north of Vastern Road and along Napier Road	CR11e: North of Station CR11f: West of Caversham Road CR11g: Riverside CR11h: Napier Road Corner CR11i: Napier Court CR14m: Caversham Lock Island
Station Hill and around - centred on seven plots of the large Station Hill redevelopment site and includes three other planned redevelopments at Sainsbury's, Garrard House and Weldale Street.	CR11a: Friar Street and Station Road CR11b: Greyfriars Road Corner CR11c: Station Hill and Friars Walk CR11d: Brunel Arcade and Apex Plaza CR12a: Cattle Market CR12b: Great Knollys Street and Weldale Street CR14b: Former Reading Family Centre, North Road
Old Civic building area - available land where the RBC office was located before it was demolished and includes various large existing buildings in the area, e.g. the Oracle, Broad Street Mall, the Hexagon theatre, the police station and/or the Magistrate's Court.	CR10b: Tall Buildings, Western Grouping CR12c: Chatham Street, Eaton Place and Oxford Road CR12d: Broad Street Mall CR12e: Hosier Street CR14g: The Oracle Extension, Bridge Street and Letcombe Street
Forbury Road and Kenavon Drive - two major redevelopment sites, the Toys R Us and Homebase site, and the Kodak and Ventello site. It may also include recent completions at Forbury Place and 42 Kenavon Drive, Forbury Retail park and the Reading prison site.	CR10c: Tall Buildings, Eastern Grouping CR13a: Reading Prison CR13b: Forbury Retail Park CR13c: Forbury Business Park and Kenavon Drive CR13d: Gas Holder CR14e: 3-10 Market Place, Abbey Hall and Abbey Square

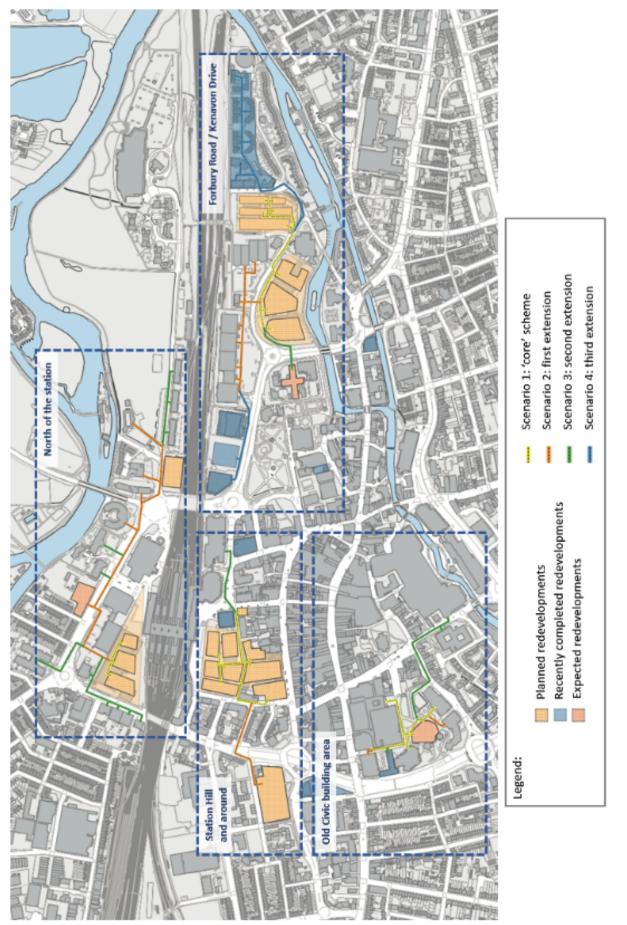


Figure 8.1 Overview of the four identified clusters (Element Energy)

- 8.9 A detailed technical and economic assessment identified several potentially deliverable heat network scheme options centred on the four clusters. These would reduce energy costs and carbon emissions, as well as improve air quality and increase inward investment, spurring local economic growth. Almost all scheme options in all four clusters were found to be viable, some with additional financial support and some without. At the time of writing, all four clusters are entering detailed feasibility analysis.
- 8.10 The provision of a district heating scheme will rarely be something that can be achieved by a developer as part of a single development. However, where developments are located in high priority areas for district heating, either as identified in existing heat mapping work, or in future work during the lifetime of the SPD, and where there is no existing network to connect to, the following provisions should be made in the design of the building:
 - Designing the development with wet (i.e. hydraulic) space heating and hot water distribution systems, so that the building heat distribution network can interact with (i.e. supply heat to/extract heat from) a DH network;
 - Space provision in heating plant rooms for connection to a DH network this may include (but is not limited to): wall penetrations for DH pipework into plant room; reserved plinths for plate heat exchangers (including redundant units)
 - Where necessary, provide buried and capped-off DH pipework from the development's plant room to a convenient location (to be agreed with RBC) in preparation for connection to the DH network

APPENDIX 1: SUSTAINABLE DESIGN AND CONSTRUCTION CHECKLISTS

A1.1 The two sustainable design and construction checklists are based on the BREEAM standards but are not a complete repetition of these requirements. They are intended to help provide pointers as to the type of considerations that the development should be taking into account in order to achieve relevant standards of the BREEAM and/or Zero Carbon Homes and thereby comply with policies CC2-CC5, EN18 and H5. These checklists form the basis of Sustainability Statements.

Table A1.1: RESIDENTIAL DEVELOPMENT - SUSTAINABLE DESIGN CHECKLIST

Sustainable Design Checklist
Aim: To conserve energy, in particular carbon dioxide emissions and maximise the
use of energy efficient techniques.
 How has the development been designed to optimise the use of the energy from the sun and limit heat losses?
2. How has the development been designed to optimise natural daylighting, energy efficient lighting, external lighting and natural ventilation?
 How will the design of the building make efficient use of energy? (e.g. use of thermally massive materials, levels of insulation, energy efficient white goods and use of green/brown roofs etc.).
4. Has local energy generation from renewables and/or decentralised energy been considered as part of the scheme?
5. How have cycle storage facilities been considered?
6. Does the development meet the requirements of policies H5? Is this clearly illustrated?
7. Is a Section 106 contribution required? If so, what amount?
Water
Aim: To improve efficiency in the use of water, conserve water resources and minimise vulnerability to flooding.
8. How will the development incorporate the use of water saving devices to achieve the higher water efficiency standard under Regulation 36(3) of the Building Regulations? ²⁹
9. How will the development incorporate recycling rainwater and reduce the use of potable water?
10. Has the collection, treatment and re-use of grey water been considered? If so, how will these facilities be incorporated within the development?
Materials
Aim: To retain local character and promote the use of materials with a low environmental impact.
11. How will the selected materials help retain local character, ensure long life and ensure a low environmental impact, including consideration of embodied energy?
Surface Water Run-off
Aim: To reduce flooding, pollution and other environmental damage.
12. How has the development considered flooding and pollution?

13. Has the design considered the use of sustainable drainage systems (SuDS)

²⁹ This refers to the 2015 Building Regulations.

and how will they be incorporated within the development?	
14. Does the development meet the requirements of policy EN18?	
Waste	
Aim: To minimise the production of waste and maximise re-use and recyclin	ng.
15. How will the development minimise waste sent to landfill?	
16. How will the development make the maximum use of construction and demolition waste?	nd
 How will the development make maximum use of re-used and recycl materials? 	ed
 How will provision be made for the storage and recycling of waste for users of the site? 	or all
Pollution	
Aim: To minimise damage to the environment through air, ground/surface land, noise or light pollution.	water,
19. What measures have been incorporated to ensure that noise and ligh pollution will be minimised through the development?	it
20. What measures have been incorporated to reduce nitrogen oxide em	issions
and reduce the global warming potential of insulants?	13310113
21. What measures have been incorporated to reduce the release of poll	ution
into the atmosphere?	ution
Health & Well-being	
Aim: To improve the quality of life in homes through good daylighting, imp sound insulation, provision of outdoor space with good accessibility.	orovea
22. How has the development been designed to maximise natural lightin reduce the likelihood of noise complaints, incorporate private outdo space and ensure the layout of the development can be easily adapt meet the needs of future occupants?	or
Management	
Aim: To manage the site in an environmentally and socially considerate ma	nner.
23. What measures have been taken to ensure the construction of the simanaged in an environmentally and socially considerate manner, mis environmental impacts?	
24. How has the development been designed to ensure people feel safe secure?	and
Ecology	
Aim: To retain, protect and enhance wildlife habitats and natural features	•
25. How have the wildlife habitats and natural features on and adjacent site been considered and how will they be retained, protected and enhanced?	to the

Table A1.2: SUSTAINABLE DESIGN CHECKLIST FOR NON-RESIDENTIAL DEVELOPMENT SUSTAINABLE DESIGN CHECKLIST

Management

Aim: To recognise and encourage environmentally and socially considerate development.

1. Will guidance for the non-technical building user be provided so they can understand and operate the building efficiently and understand how the design reduced the overall environmental impact of the building and raise

environmental awareness?		
2. What consideration has been given to resource use, energy consumption an	d	
pollution in terms of the construction site impacts?		
3. Will site investigation and appropriate remedial action be undertaken?		
4. Will the community and stakeholders be involved in the design process		
encouraging flexibly designed buildings which cater for shared use with the local community?	:	
5. How has the building been designed to reduce the opportunity for and the		
fear of crime?		
6. What consideration has been given to the maintenance of the building?		
Health and Well-being		
Aim: To ensure a good quality amenity level is afforded to occupants of buildings		
7. How has the development been designed to ensure users have sufficien	nt	
daylight, an external view, adequate and appropriate lighting, ventilation		
air quality and drinking water?	.,	
Energy		
Aim: To conserve energy and maximise the use of energy efficiency techniques.		
8. How has the building been designed to minimise CO_2 emissions associated		
with their operational energy consumption?		
9. How has the development been designed to optimise the use of the energy		
from the sun, natural daylighting and controlled natural ventilation?		
10. How will the design of the building make efficient use of energy? (e.g. use		
of thermally massive materials, levels of insulation and use of green/browr	۱	
roofs etc.).		
11. Have renewable energy sources or decentralised energy been considered for	or	
this development and if so, how would they be incorporated within the		
development?		
Transport		
Aim: To reduce the need to travel through appropriately located development.		
12. How has the design and layout incorporated measures to reduce the need t		
travel, especially by car, and promote alternative and sustainable modes o	f	
transport such as walking, cycling and the use of public transport?		
13. How have public transport networks been considered in terms of the		
location of the development and proximity to local amenities?		
14. How have deliveries and the manoeuvring of delivery vehicles been		
considered?		
Water		
Aim: To improve efficiency in the use of water, conserve water resources and		
minimise vulnerability to flooding.		
15. How will the development incorporate the use of water saving devices to		
achieve a maximum consumption of 5.5 cubic m per year per person for		
office developments? (or the most appropriate benchmark for other types of	of	
development).		
16. Will the development and access to and from it such as roads and paths be		
located away from areas of potential flooding?		
17. How will the development incorporate harvesting and re-use of rainwater?		
18. Does this development meet the requirements of EN18?		
Materials		
Aim: To retain local character and promote the use of materials with a low		
environmental impact.		

19. How will the selected materials help retain local character, ensure long life
and ensure a low environmental impact, including consideration of
embodied energy? 20. What consideration has been given to reusing materials in-situ, responsibly
sourcing materials and re-using existing structures?
Waste
Aim: To minimise the production of waste and maximise re-use and recycling.
21. Has an audit of the materials present on the site been conducted with an
assessment of the extent to which materials could be re-used?
22. How will the development make the maximum use of construction,
demolition waste and recycled materials?
23. How will provision be made for the storage and recycling of waste for all users of the site?
Land Use and Ecology
Aim: To retain, protect and enhance wildlife habitats and natural features.
24. How have the wildlife habitats and natural features on and adjacent to the
site been considered and how will they be retained, protected and
enhanced? 25. What consideration has been given to not using previously undeveloped
land?
26. What consideration has been given to the removal of contamination from
the land?
Pollution
Aim: To minimise damage to the environment through air, ground/surface water, land, noise or light pollution.
27. What measures have been incorporated to ensure that noise and light
pollution plus pollution transported through surface water runoff or
infiltration will be minimised through the development?
28. What measures have been incorporated to ensure that light pollution will be
minimised through the development?
29. What consideration has been given to reducing refrigerants and minimising
nitrogen dioxide emissions?
30. How has the development been sited to minimise the impact of flooding?
31. How has the design considered the use of sustainable drainage systems
(SuDS) and how will they be incorporated within the development? Innovation
Aim: To recognise innovation in the field of sustainability.
32. What consideration has been given to innovative sustainability measures in
terms of a procurement strategy, design feature, management process or
tachnological development?

technological development?

APPENDIX 2: ENERGY EFFICIENCY AND RENEWABLE AND LOW CARBON ENERGY SOURCES

This appendix describes a number of potential energy efficiency measures and renewable and low carbon energy sources. It does not seek to weigh the merits of particular measures or technologies. Some of these approaches will have their own implications, in particular in terms of carbon emissions or impacts on air quality, which will need to be assessed as part of any proposal.

a. Decentralised Energy Supply

Energy supply from local low-carbon sources either on-site or near-site, but not remote off-site. These are usually on a small scale. Decentralised energy is a broad term used to denote a diverse range of technologies, including micro-renewables, which can locally serve an individual building, development or wider community and includes heating and cooling energy.

b. Combined Heat and Power/Combined Cooling Heat and Power (CHP/CCHP)

This simultaneous generation of usable heat and power (usually electricity) in a single process, thereby reducing wasted heat and putting to use heat that would normally be wasted to the atmosphere, rivers or sea. CHP is an efficient form of decentralised energy supply and provides heating and electricity at the same time. CHP units generate electricity through an engine and capture the by-product, heat, for use in heating and hot water systems. Opportunities for CHP can be exploited in mixed used development, large buildings (offices, shopping centres), hospitals and leisure centres and refurbished buildings through the use of district heating systems.

c. District Heating

District heating systems are an effective means of distributing heat generated in a centralised location for residential or commercial heating requirements. District heating plants can provide higher efficiencies and better pollution control that localised boilers and should be considered in larger development.

d. Solar Water Heaters/Solar Thermal Heating Systems

Solar water heating involves the use of solar collectors (panels containing fluid) that absorb the sun's heat and use this to heat water contained within a storage tank. This is achieved by using a solar collector filled with liquid, which absorbs heat from the sun and transfers this heat via a heat exchange system to a dual coil (or supplementary) hot water tank that is also attached to the main boiler or immersion for backup as and when required. Solar collectors can be installed at low level or on the roof of a building or incorporated as part of the roof finish. The optimum location is facing slightly west of due south and at a tilt of 30-40°, although a collector set anywhere between east and west and at a tilt of between 10° and 60° will perform at 90% of the optimum performance.

e. Photovoltaic (PV) Arrays

Solar photovoltaics (PV) are a semiconductor-based technology that converts the sun's energy into electricity. This is one of the easiest renewable energy systems to install in the urban environment as PV panels can be fixed to or form an integral part of the roof covering, do not require any additional land and do not require the specific topographical features that other forms of renewable energy do. PV arrays now come in a variety of shapes and colours, ranging from grey 'solar tiles' that look like roof tiles to panels and transparent cells that can be used on conservatories. PVs can be used to provide extra power for customers already

connected to the national grid or can also provide the only source of electricity for a building.

f. Small scale wind energy

A small wind turbine has a hub height of between 6 and 25 metres and is rated at between 1 and 25 kilowatts (kW). The amount of energy generated is determined by the wind speed and the area swept by the blades. Blade shape and rotation speed determine efficiency. The electricity generated is direct current (DC) and is therefore converted to alternating current (AC) by one or more inverters. Such machines, depending on the wind regime, can generate enough power for one house through to larger housing or commercial developments. A new generation of small-scale, building mounted wind turbines is now available.

g. Biomass

Energy from biomass is produced from organic matter of recent origin. It does not include fossil fuels, which have taken millions of years to form. Although there are many different forms of biomass, wood fuel is the most common for heat production. As the wood is burned CO_2 is released, but this will be equivalent to the amount absorbed by the plant when it was growing. There are emissions associated with the production and transportation of wood fuel, but if transportation distances are short (no more than 25 miles), the use of wood to generate heat is generally regarded as being carbon neutral. To be sustainable, the rate of use must be the same or less than the rate of natural replenishment. Therefore, it is important to ensure that fuel supply is from a managed renewable source.

h. Small Scale Hydropower

Water is taken from a river or stream. Usually it comes from behind a weir or a small dam. From there the water drops down a pipe (called the penstock) to turn a turbine. The height of the drop (called the head) is one of the significant aspects of whether a site will be suitable. The greater the head, the more power is generated. The turbine is located in a powerhouse with a generator, transformer and the control equipment. From there the power generated can be used directly to power your house, stored in batteries or exported to the grid. Once it has left the turbine, the water returns to the river along another canal (the tailrace).

i. Energy from Waste

An Energy from Waste (EfW) facility can take waste from households, businesses and industry and use it for recycling and energy recovery. Energy recovery is widely used as a way of gaining value from waste. Vitally, this technology also plays a key role in reducing reliance on landfill and meeting renewable energy targets. Energy can be generated from organic waste products in the form of slurry such as sewage, animal wastes and waste products from the food industry. A digestion process provides a gaseous product composed of methane and carbon dioxide. The gas can be used as fuel in an engine for electricity production or it can be used for heating purposes to power a boiler, or both at the same time in a CHP system, but this is unlikely to be viable on a small scale.

j. Ground Source Heat Pumps

Ground source heat pumps make use of the heat capacity in the soil to provide heating and cooling to buildings. The temperature just a couple of metres down into the earth is roughly constant all year round at 12 degrees C in the UK. The difference between this constant temperature and fluctuating air temperature can be harnessed through a network of underground pipes. A fluid is pumped through the pipes absorbing the ground heat, which can be utilised by a heat pump to provide heating or cooling in a building. For heating in domestic buildings underfloor heating is appropriate, but for cooling and heating commercial units, forced air systems work best.

k. Air Source Heat Pumps

Air source heat pumps take energy from the air and raise it to a higher temperature, using a process which is similar to a reverse refrigeration process. For commercial and large spaces a row or bank of air source heat pumps (air handling units) will be required along with an internal heat pump and a hot water tank for ongoing water usage. This is a system which utilises no external pipes and most of the working elements reside within building. The air handling unit draws air across through a heat exchanger and delivers heated or cooled air into the building. This part of the process mirrors a ground source heat pump. Air source heat pumps can be used in many more applications including large commercial projects where land space is restricted. Air source heat pumps can be used as a complete solution for room heating using the same distribution system as a ground source heat pump or a traditional system.

APPENDIX 3: POLICY TEXT

This SPD supplements the Reading Local Plan, particularly policies CC2, CC3, CC4, CC5, EN18 and H5. These policies are stated below:

CC2: SUSTAINABLE DESIGN AND CONSTRUCTION

Proposals for new development, including the construction of new buildings and the redevelopment and refurbishment of existing building stock, will be acceptable where the design of buildings and site layouts use energy, water, minerals, materials and other natural resources appropriately, efficiently and with care and take account of the effects of climate change.

To meet these requirements:

- All major non-residential developments or conversions to residential are required to meet the most up-to-date BREEAM 'Excellent' standards, where possible;
- All minor non-residential developments or conversions to residential are required to meet the most up-to-date BREEAM 'Very Good' standard as a minimum;
- All non-residential development or conversions to residential should incorporate water conservation measures so that predicted per capita consumption does not exceed the appropriate levels set out in the applicable BREEAM standard. Both residential and non-residential development should include recycling greywater and rainwater harvesting where systems are energy and cost effective.

CC3: ADAPTATION TO CLIMATE CHANGE

All developments will demonstrate how they have been designed to incorporate measures to adapt to climate change. The following measures shall be incorporated into development:

- Wherever possible, new buildings shall be orientated to maximise the opportunities for both natural heating and ventilation and reducing exposure to wind and other elements;
- Proposals involving both new and existing buildings shall demonstrate how they have been designed to maximise resistance and resilience to climate change for example by including measures such as solar shading, thermal mass, heating and ventilation of the building and appropriately coloured materials in areas exposed to direct sunlight, green and brown roofs, green walls, etc;
- Use of trees and other planting, where appropriate as part of a landscape scheme, to provide shading of amenity areas, buildings and streets and to help to connect habitat, designed with native plants that are carefully selected, managed and adaptable to meet the predicted changed climatic conditions; and

• All development shall minimise the impact of surface water runoff from the development in the design of the drainage system, and where possible incorporate mitigation and resilience measures for any increases in river flooding levels as a result of climate change

CC4: DECENTRALISED ENERGY

In meeting the sustainability requirements of this plan, developments of the sizes set out below shall demonstrate how consideration has been given to securing energy for the development from a decentralised energy source.

Any development of more than 20 dwellings and/ or non-residential development of over 1,000 sq m shall consider the inclusion of decentralised energy provision, within the site, unless it can be demonstrated that the scheme is not suitable, feasible or viable for this form of energy provision.

Where there is existing decentralised energy provision present within the vicinity of an application site, further developments of 10 dwellings or more or non-residential development of 1,000 sq m or more will be expected to link into the existing decentralised energy network or demonstrate why this is not feasible.

CC5: WASTE MINIMISATION AND STORAGE

Development should demonstrate measures to minimise the generation of waste in the construction, use and life of buildings and promote more sustainable approaches to waste management, including the reuse and recycling of construction waste and the promotion of layouts and designs that provide adequate, well-designed space to facilitate waste storage, reuse, recycling and composting.

EN18: FLOODING AND SUSTAINABLE DRAINAGE SYSTEMS

Development will be directed to areas at lowest risk of flooding in the first instance, following the Sequential and Exceptions Test set out in the NPPF, and taking into account the effects of climate change. It will consider flooding from all sources, including fluvial, surface water, groundwater and sewer flooding. Where development in areas at risk of flooding is necessary, it will not reduce the capacity of the flood plain to store floodwater, impede the flow of floodwater or in any way increase the risks to life and property arising from flooding. Wherever possible, development should be designed to reduce flood risk, both on- and off-site.

All major developments³⁰ must incorporate sustainable drainage systems (SuDS) as appropriate and in line with the Government's Technical Standards³¹. Smaller schemes are encouraged to incorporate SuDS, where possible. Runoff rates should aim to reflect greenfield conditions and, in any case, must be no greater than the existing conditions of the site. Schemes should ensure that the movement of water through vertical infiltration as well as horizontal run-off does not worsen contamination effects. Wherever possible, SuDS provision should maximise ecological benefits, link into the existing Green Network, incorporate tree planting and landscaping and avoid

 $^{^{\}rm 30}$ 10 or more dwellings or equivalent non-residential or mixed developments

 $^{^{\}tt 31}$ Sustainable drainage systems non-statutory technical standards

https://www.gov.uk/government/publications/sustainable-drainagesystems-non-statutory-technicalstandards

damage to existing significant trees, including through changes to the site hydrology. All new developments in areas of flood risk should give priority to SuDS.

H5: STANDARDS FOR NEW HOUSING

New build housing should be built to the following standards, unless it can be clearly demonstrated that this would render a development unviable:

- a. All new build housing outside the Central Area as defined on the Proposals Map will comply with the nationally-described space standard.
- b. All new build housing will be built to the higher water efficiency standard under Regulation 36(3) of the Building Regulations³².
- c. All major new-build residential development should be designed to achieve zero carbon homes;
- d. All other new build housing will achieve at a minimum a 19% improvement in the dwelling emission rate over the target emission rate, as defined in the 2013 Building Regulations.
- e. All new build housing will be accessible and adaptable in line with M4(2) of the Building Regulations, unless it is built in line with M4(3) (see below).
- f. On developments of 20 or more new build dwellings, at least 5% of dwellings will be wheelchair user dwellings in line with M4(3) of the Building Regulations. Any market homes provided to meet this requirement will be 'wheelchair adaptable' as defined in part M, whilst homes where the Council is responsible for allocating or nominating an individual may be 'wheelchair accessible'.

³² References are to the 2015 Building Regulations

APPENDIX 4: GLOSSARY

(AD L1A) Approved Document L1A

The Building Regulations Approved Document L1A: Conservation of Fuel and Power in New Dwellings (2013 edition with 2016 amendments). Source: <u>https://www.gov.uk/government/publications/conservation-of-fuel-and-power-approved-document-l</u>

Biodiversity

The diversity of plant and animal species

BREEAM

A widely used means of reviewing and improving the environmental performance of buildings. BREEAM assessment methods generally apply to commercial developments (industrial, retail etc).

Brownfield land

Land which has been previously developed

Brown roof

A roof surfaced with a broken substrate, e.g. broken bricks

Carbon Neutral Development

Development that is truly generates no CO₂ emissions on-site

Climate change adaptation

Adjustments to natural or human systems in response to actual or expected climatic factors or their effects, including from changes in rainfall and rising temperatures.

Climate change mitigation

Action to reduce the impact of human activity on the climate system, primarily though reducing greenhouse gas emissions.

Combined Heat and Power

Combined Heat and Power (CHP) units generate electricity and capture the by-product, heat, for use in heating and hot water systems.

Community Infrastructure Levy (CIL)

A charge which local authorities can charge on most types of new development in their area, to be spent on infrastructure to support the development of the area. CIL was introduced in Reading in April 2015.

Decentralised energy

Local renewable energy and local low-carbon energy usually but not always on a relatively small scale encompassing a diverse range of technologies.

DER - Dwelling Emission Rate

The DER is the estimated carbon dioxide emissions per m^2 per year (Kg/CO₂/m²/year) for the dwelling, as designed. It accounts for energy used in heating, fixed cooling, hot water and lighting.

Dwelling

A single housing unit - a house, flat, maisonette, etc.

Energy efficiency

Making the best or most efficient use of energy in order to achieve a given output of goods or services, and of comfort and convenience.

Green infrastructure

A network of multi-functional green space, both new and existing, both rural and urban, which is capable of delivering a wide range of environmental and quality of life benefits for local communities.

Mixed-use

Where a site contains more than one use.

Net CO₂ Emissions

The annual dwelling CO_2 emissions per m² (kg $CO_2/m^2/yr$) as defined by the Building Regulations.

Passive Stack Ventilation

Passive Stack Ventilation is a means of removing unwanted moisture from dwellings.

Planning condition

A condition that is attached to planning permission.

Planning obligation

A legally enforceable obligation entered into under section 106 of the Town and Country Planning Act 1990 to mitigate the impacts of a development proposal.

Regulated energy

Energy use that is regulated by Part L of the Building Regulations, including space heating, hot water and lighting, as well as directly associated pumps or fans.

Renewable and low carbon energy

Includes energy for heating and cooling as well as generating electricity. Renewable energy covers those energy flows that occur naturally and repeatedly in the environment from the wind, the fall of water, the movement of the oceans, from the sun and also from heat within the substrate. Low carbon technologies are those that can help reduce emissions (compared to conventional use of fossil fuels).

Section 106 agreement

A legally binding agreement or obligation entered into by the local authority and a land developer over an issue related to a planning application, under Section 106 of the Town and Country Planning Act 1990.

(SAP) Standard Assessment Procedure for Energy Rating of Dwellings

The SAP is the methodology used by the Government to assess and compare the energy and environmental performance of dwellings. SAP quantifies a dwelling's performance in terms of:

- Energy use per unit floor area,
- A fuel-cost-based energy efficiency rating (the SAP Rating), and
- Emissions of CO₂ (the Environmental Impact Rating).

These are used in the production of energy performance certificates (EPCs) and to demonstrate compliance with AD L1A. SAP 2012 is currently used to assess new homes, but a more recent version (SAP10) has been published, but has not yet been adopted by Government.

Surface Water Management Plan (SWMP)

'A SWMP is a plan which outlines the preferred surface water management strategy in a given location. In the context surface water flooding describes flooding for sewers, drains, groundwater and runoff from land, small water courses and ditches that occurs as a result of heavy rainfall. The SWMP study is undertaken in consultation with key local partners. It should establish a long-term action plan to manage surface water in an area and should influence future capital developments.'³³

Sustainable Drainage Systems (SuDS)

SuDS drain surface water from housing, non-residential or mixed use development for the lifetime of the development. These systems slow the rate of surface water run-off and improve filtration, by mimicking natural drainage in both rural and urban areas. This reduces the risk of "flash-flooding" which occurs when rainwater rapidly flows into the public sewerage and drainage systems.³⁴

TER - Target Emission Rate

The Target Emission Rate is the maximum allowable carbon dioxide emissions per m^2 (kgCO₂/m²/yr) arising from energy used in heating, cooling, hot water and lighting which would demonstrate compliance with AD L1A.

Unregulated energy

Energy use that is not controlled by Park L of Building Regulations. This includes energy used for cooking, white goods and small power appliances.

U-value

A U-value is a calculation of the amount of heat lost through a building material. The value is calculated as heat (kW) lost per hour per square metre. Using this calculation, the lower the U-value, the more thermally efficient the building. A U-value measures the rate at which heat is lost through a material such as a double glazed unit meaning a frame and glass combined. The lower the U-value, the lower the amount of heat lost and the lower the amount of energy wasted.

Zero carbon homes

Achieves at least 35 per cent reduction in regulated³⁵ carbon emissions (beyond Part L 2013) on-site. The remaining carbon emissions (to 100 per cent) are to be offset through a cash in lieu contribution to be ring-fenced for carbon savings elsewhere within the Borough.

³³https://assets.publishing.service.gov.uk/government/uploads/system/uploads/attachment_data/file/69342/ pb13546-swmp-guidance-100319.pdf

³⁴ <u>https://www.gov.uk/government/publications/sustainable-drainage-systems-non-statutory-technical-standards</u>

³⁵ Covers only those emissions which are within the scope of the Building Regulations, such as those from heating, ventilation, hot water, fixed lighting and building services.

APPENDIX 5: RESOURCES FOR APPLICANTS

Cost of Carbon Reductions in New Buildings, Centre for Sustainable Energy (2018). http://www.bathnes.gov.uk/sites/default/files/sitedocuments/Planning-and-Building-Control/Planning-Policy/LP20162036/cost_of_carbon_reduction_in_new_buildings_report_publication _version.pdf

Energy and Sustainability Statements, Energy Council. https://www.energycouncil.co.uk/energy-sustainability-statements.html

SuDS Manual, CIRIA (2007).

https://www.ciria.org/Resources/Free_publications/SuDS_manual_C753.aspx

Sustainable drainage systems non-statutory technical standards, DEFRA (2015).

https://assets.publishing.service.gov.uk/government/uploads/system/uploads/att achment_data/file/415773/sustainable-drainage-technical-standards.pdf